

@dnjournals

The Editorial Office provides:

- Guidelines
- Instructions for Authors
- Author services
- Author workshops
- Instructions for Reviewers
- Software & Systems

COPE Guidelines



Authors

- Author Services
- Author guidelines
- Submission checklists



AUTHORSERVICES

Supporting Taylor & Francis authors

Elsevier Publishing Campus

Submitting a journal article: **ethics for authors**

What to think about, and why it's important

Be clear on authorship

Have you included all the contributors to your article (in the right order), and are your acknowledgements up-to-date? Agree with your co-authors which journal you are submitting to, and tell them when you submit.

Who checks?

Editors and reviewers will look for similarities to other published articles, as part of the peer review process. CrossCheck is used by Taylor & Francis to check papers against a database of over 40 million published articles.

Avoid plagiarism (and self-plagiarism)

Have you checked you've cited your own, and others', work correctly? You'll also need to have written permissions for any reproduced figures or tables.

Double check your data

Using datasets gathered by someone else? Check you have permission to use them in your work. Plus, if a statistician helped with data analysis make sure you acknowledge this.

Instruct
Some jo
suppler
submitte
article. O
Instruct
to ma

Publishing & Research Ethics

Discussing the major types of scientific misconduct and how to avoid them



Authorship

What does it mean to be an author and to establish authorship?

ONLINE LECTURE

QUICK GUIDES & DOWNLOADS

INTERACTIVE COURSE



Major types of scientific misconduct

Gain a clear overview of what is considered as scientific misconduct

WATCH VIDEO



What are the types of data manipulation?

Good to know more about to even prevent unintentional

WATCH VIDEO



Figure falsification in publishing

Publishing a figure that is not representative of what has actually been studied

WATCH VIDEO



Why you can't afford to ignore research and publication ethics

Authorship, authorship dilemma's, self-plagiarism, conflict of interest and what to do when you detect fraud

ONLINE LECTURE



A perspective on research ethics

The implications of ethics failure and why you should stick to the golden rules

WATCH VIDEO



Figure manipulation, what's acceptable?

There is quite a difference between improving and manipulating figures

WATCH VIDEO

What is the common scenario in publishing misconduct?

What is the common scenario in publishing misconduct?

Different types of plagiarism briefly outlined

WATCH VIDEO

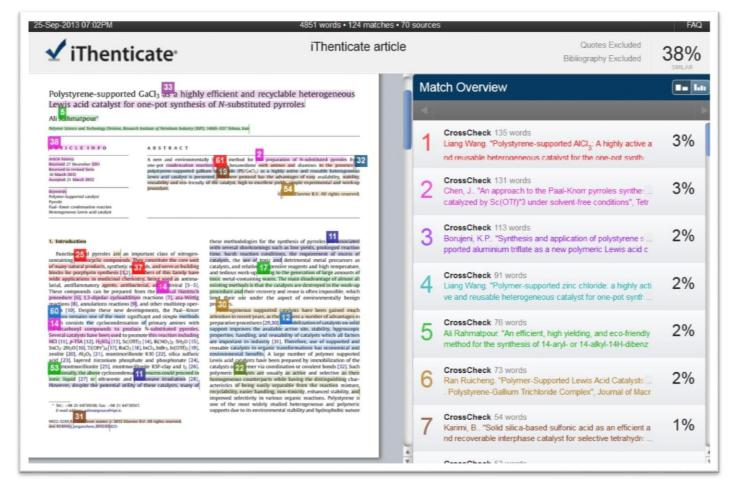
Transparency is essential

Relevant interests and relationships that could be

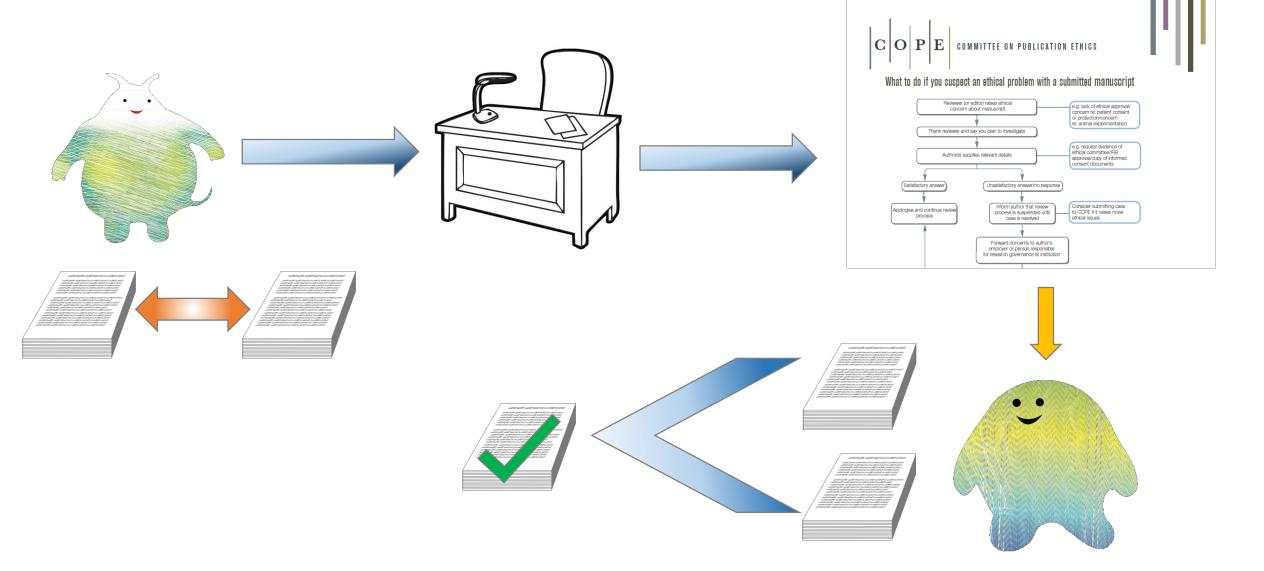
Peer review methods

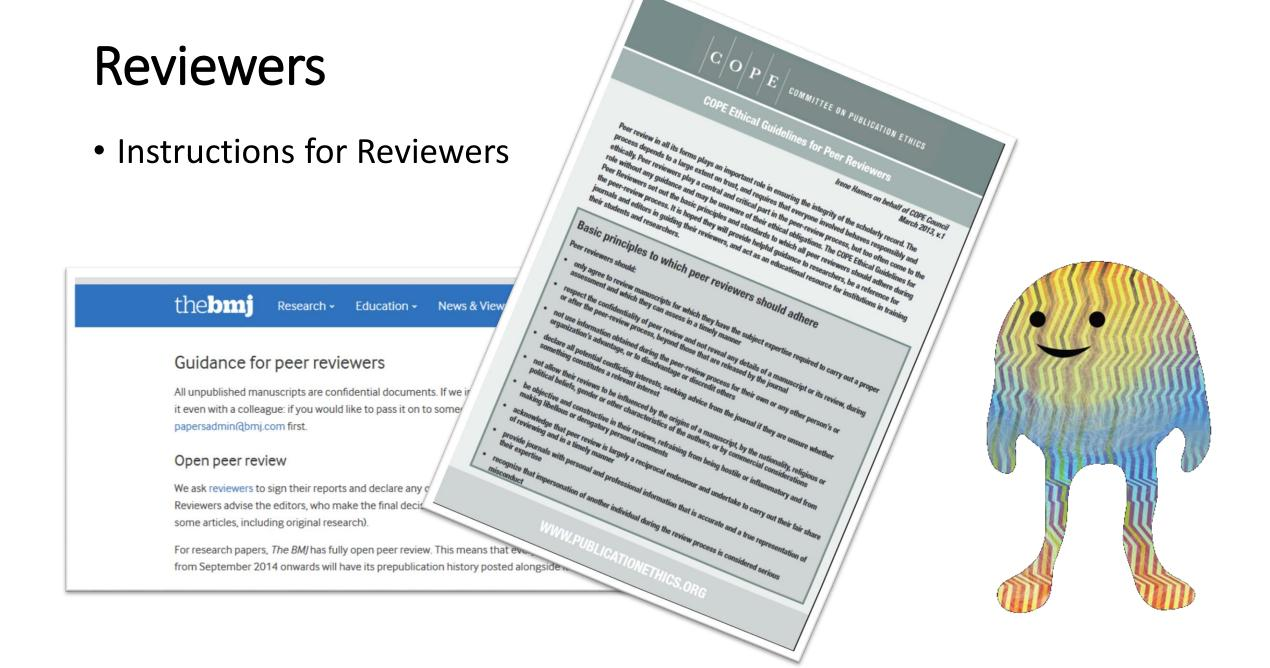




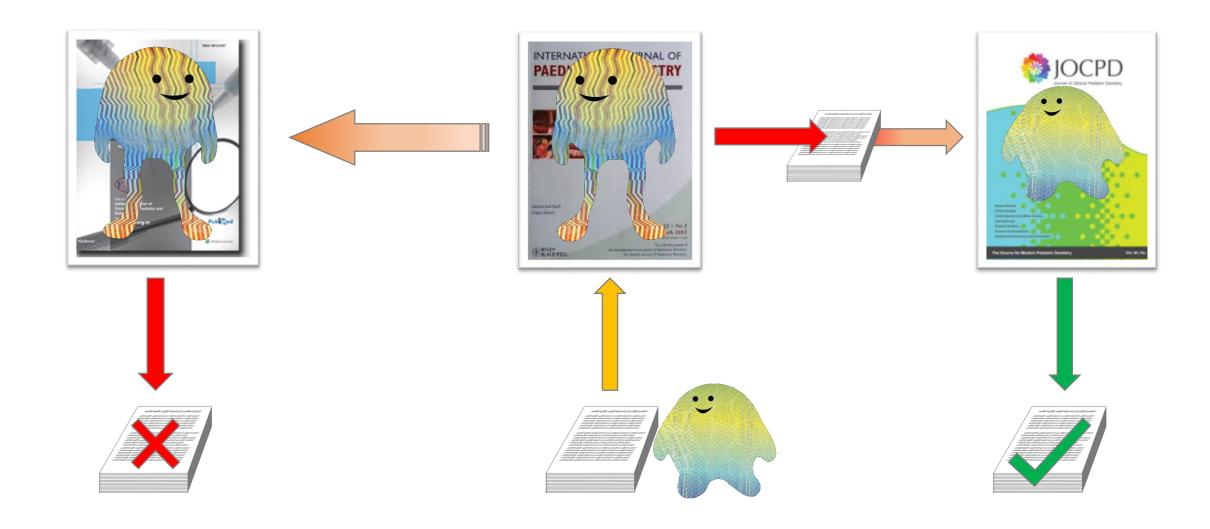


Case study: Salami-slicing





Case study: Plagiarism



Editors

Contracted requirements

Editorial support

Software & Systems



How to prevent authorship related problems on your journal


In order to help avoid authorship issues in your journal, we have compiled a simple checklist below which you can refer to when papers are submitted to your journal:

- Check that all authors are named both on the manuscript file and the peer review system submission form.
- Double-check the validity of all co-authors' contact details.
- Send all authors a notification email informing them that their paper has been submitted to the
 journal. Your online peer review system should be configured to do this automatically, but if you are
 unsure you can check the audit trail for any submitted manuscript.

ethics case

of life that at some point you will likely have to deal
se tips will help guide you through the process of

ing independent reviewers



Case study: Acceptance cabal

	Avg. # Reviews	Avg. # Revisions	Avg. Time from Submission to Accept	Acceptance Rate
Control Group	2	2	164 days	50%
Suspect Group	0	0	7 days	100%

